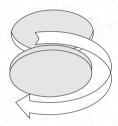


MCR 4T metal ceiling loudspeaker





Cut out Ø 155 mm hole for MCR 4T.

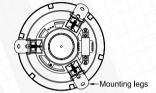




Connect speaker to signal line using quick connection terminal. (Select required transformer power tap)



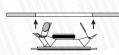






Lift speaker mounting legs.







Carefully push speaker into cut hole.

Please pay attention: Mount the loudspeaker on the reliable base only.